# 6042HCW - EVERYDAY BATHS

### 60 x 42 x 27 inches

### SOAKER MODEL #6042HCW WHIRLPOOL MODEL #6042HCWWP



## AQUATIC ADVANTAGE

- National distribution
- 7 manufacturing facilities
- Private fleet
- Centralized customer service
- Field support

### COLOR OPTIONS

Stock	Upgraded	Premium
White	Almond Biscuit/Linen Bone	Black Mexican Sand Sand Bar Sterling Silver

# **FEATURES**

- Alcove bath
- Integral arm rests
- Ergonomic backrest
- Integral tiling flange (3T)
- Integral skirt
- Slip-resistant textured bottom
- 8" wainscot
- Center rear drain
- AcrylX<sup>™</sup> applied acrylic surface
- Lifetime limited warranty
- Whirlpool Features:
- 4 directional hydrotherapy jets
- Available in White and Biscuit/Linen only
- Color matched trim
- 2 air controls
- Pneumatic on/off control
- Advanced safety suction system

# **OPTIONS**

- Removable access panel (whirlpool models)
- Designer drain, waste & overflow

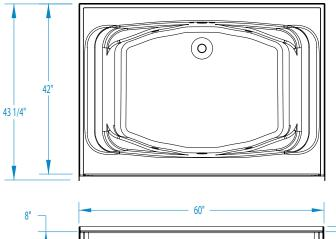


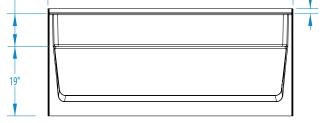


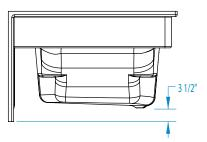
6042HCW

 $60 \times 42 \times 27$  inches









FEATURES Ibs Dimensional Tolerance ± %". Dimensions needed for site preparation should be measured from the unit. Aquatic assumes no responsibility for preparatory work.

Model #	Material	Jets	Motor	Controls	Drain	Net Wt.	Pkg. Wt.
Soaker #6042HCW	AcrylX™	0	-	_	Center rear	93	98
Whirlpool #6042HCWWP	AcrylX™	4	63 GPM	Pneumatic	Center rear	143	148

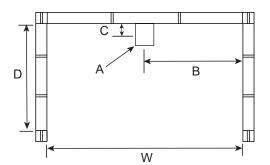
#### DIMENSIONS

Specifications	inches
Width: Overall / Net	60
Depth: Overall / Net	43 ¼ / 42
Height: Overall / Net	28 1/4 / 27
Enclosure Opening	
Skirt Height	19
Drain Rough-In (from Back Wall)	3 3⁄4
Drain Rough-In (from Side Wall)	30
Drain: Diameter / Clearance	2 / 3 <b>½</b>

#### FRAMING DIMENSIONS inches

- 1 1/4"

Туре	D Depth	<b>W</b> Width	<b>H</b> Height	А	В	С
Alcove	43 ¼	60 ¼	28 ¼	Box Out	30	3 <b>3</b> ⁄4



#### SUMP DATA

Top of Drain to Bottom of Overflow	Capacity to Overflow	Min. Operating Capacity gal	WIDTH @ centerline		DEPTH @ centerline	
	gal		Тор	Bottom	Тор	Bottom
]] 3⁄4	60	48	54	39 1 <b>⁄2</b>	33 <b>5⁄16</b>	30 ½