

# Submittal Sheet

F6032APAN

ADA/ANSI Compliant

Aquatic products may be specified as Lasco Bathware.

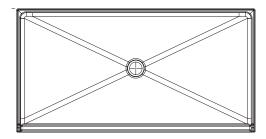
CUSTOMER:		
JOB NAME:		
PO #:		
QUOTE #:		QUANTITY:
SHIP TO:		
I	PLUMBING CONTRACTOR APPROVAL	DATE
	GENERAL CONTRACTOR APPROVAL	/
	ENGINEER APPROVAL	/
	EINGIINEER APPROVAL	DATE / /
	ARCHITECT APPROVAL	/

## STANDARD FEATURES

- Code compliant when fully equipped and installed according to guidelines
- Lustrous, durable, easy-to-clean Lucite® cast acrylic
- Pre-leveled base
- Center drain location
- Slip resistant, textured bottom [ASTM F-462]

### **OPTIONS**

Standard Colors:	☐ Almond ☐ Biscuit				
□ Bone	☐ White ☐ White ☐ Sterling Silver				
Other _					
☐ Brass drain					
For pricing of units and additional options, reference the Aquatic Price Book.					



ADA compliant showers with NO interior threshold will have water IMPORTANT: escape onto the bathroom floor. Aquatic highly recommends you take the following precautions:

- 1. Install only the minimum number of ADA units without an interior threshold required for each job. If possible install Aquatic's accessible models that have a ½ (15) interior threshold to reduce the amount of water that escapes from the shower.
- 2. When installing units with NO interior threshold, install a FLOOR DRAIN to control the water that escapes onto the bathroom floor.
- Depending on your application, you may choose to install Aquatic's vinyl flexible dam or removable threshold, which helps better retain water within the shower. However, these items may not necessarily meet ADA or other code requirements. Always confirm code compliance with your local building authority.



Int. Dim. 60 W x 30 D x 5 1/8 H (1525 x 760 x 130)

Ext. Dim. 62 W x 32 D x 5 1/8 H (1575 x 815 x 130)

Skirt Ht. 34 (20) dam, 1/2 (15) interior threshold

Packaged Wt. 40 lbs. (18 kg.) gross

Material Acrylic

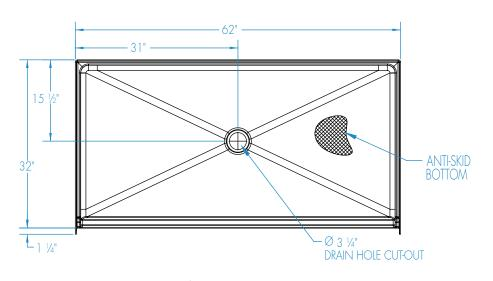
Warranty Acrylic Finished Products — Five Years

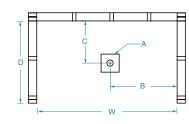
inches (mm)

To complete your order, this document must be signed and faxed to the Aquatic Centralized Customer Service Center.

Fax (866) 544-5353 • Phone (800) 945-2726

Please indicate changes needed.





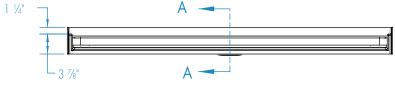
## FRAMING DIMENSIONS inches (mm)

Туре	<b>D</b> Depth	<b>W</b> Width	Α	В	С
Alcove	32 (815)	62 <b>3/8</b> (1580)	Box Out	31 (785)	15 ½ (395)

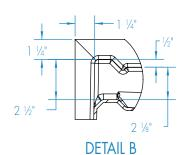
- Installation Options:

  1. Install in a recessed pit for rough-in floor installation.

  2. Build sub-floor to level finished floor with top of shower threshold.







Shell tolerance:  $\pm 0$ , -3/8" All other tolerances:  $\pm 1$ "