

Submittal Sheet

6036BFSCMA

521 CMR Compliant*

Aquatic products may be specified as Lasco Bathware.

CUSTOMER:	STANDARD FEATURES - Code compliant when fully equipped and installed
JOB NAME:	 Lustrous, durable, easy-to-clean Lucite® cast acrylic Integral dome Center drain location
SHIP TO: PLUMBING CONTRACTOR APPROVAL	CONTIGURATION
GENERAL CONTRACTOR APPROVAL ENGINEER APPROVAL	// CUSTOM OPTIONS (not available if 52 // Fixture Wall LH RHBack Wall Etched grab bars: // 24" x 1\%" dia. (side wall)
ARCHITECT APPROVAL	One 42" x 1¼" dia. (back wall) Hand-held shower assembly with 30" slide bar and Pressure balancing mixing valve

ADA compliant showers with NO interior threshold will have water IMPORTANT: escape onto the bathroom floor. Aquatic highly recommends you take the following precautions:

- 1. Install only the minimum number of ADA units without an interior threshold required for each job. If possible install Aquatic's accessible models that have a ½" interior threshold to reduce the amount of water that escapes from the shower.
- 2. When installing units with NO interior threshold, install a FLOOR DRAIN to control the water that escapes onto the bathroom floor.
- Depending on your application, you may choose to install Aquatic's vinyl flexible dam or removable threshold, which helps better retain water within the shower. However, these items may not necessarily meet ADA or other code requirements. Always confirm code compliance with your local building authority.

- according to guidelines

located on the side wall:

on the back wall:

balancing mixing valve and hand-held shower auidelines.

?1 CMR config. is selected)

160" hose

OPTIONAL ACCESSORIES (available for all models)

- ☐ Soap dish
- ☐ Curtain rod
- ☐ Shower curtain ☐ Vinyl flexible dam
- Removable threshold
- ☐ Brass drain

Colors:

Standard White

Upgraded
Biscuit

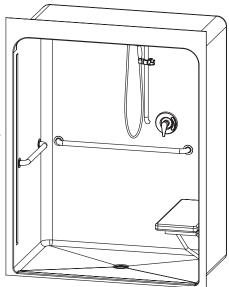
☐ Other (contact customer service for custom color options)

☐ Additional accessories

For pricing of units and additional options, reference the Aquatic Price Book.

*This configuration may not be compliant in all applications.

Call customer service to confirm MA code compliance.





Int. Dim. 60 W x 36 D x 79 H Ext. Dim. 65 W x 37 D x 83 ½ H Skirt Ht. 1 skirt, NO interior threshold

Packaged Wt. 220 lbs. gross Material Premium cast acrylic

Warranty Acrylic Finished Products — Five Years

inches

To complete your order, this document must be signed and faxed to the Aquatic Centralized Customer Service Center.

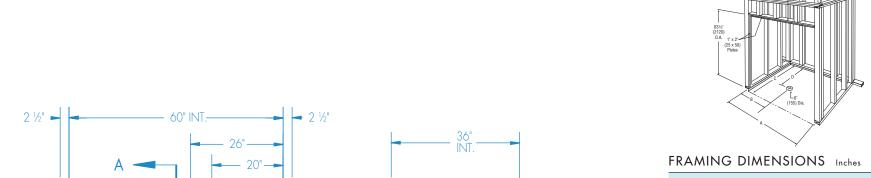
Fax (866) 544-5353 • Phone (800) 945-2726

0

34 1/2"

Please indicate changes needed.



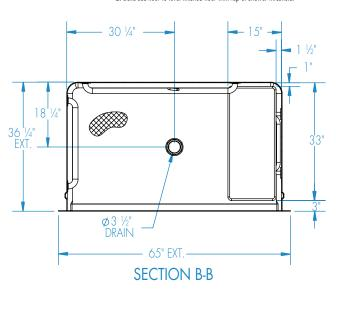


79" INT.

DETAIL C

C D 65 1/8 32 1/2 37 19

- Installation Options:
 1. Install in a recessed pit for rough-in floor installation.
 2. Build sub-floor to level finished floor with top of shower threshold.



Shell tolerance: ± 0 , -3/8" All other tolerances: ± 1 "

Recess or build-up required

SECTION A-A

Please indicate changes needed.

Reinforcement Locations (Standard)

