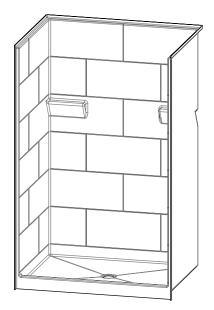




			STANDARD FEATURES - Pre-leveled base - Center drain location - Slip resistant, textured bottom [ASTM F-462]		
QUOTE #: _	#: QUANTITY:		CONFIGURATION		
SHIP TO: _			☐ Fully equipped Seat location ☐ LH ☐ RH Includes (1 ½" dia.) L-shaped grab bar, white-cushioned L-shaped fold-up seat, pressure balancing mixing valve and hand-held shower assembly		
			ADDITIONAL OPTIONS		
PLUMBING CONTRACTOR APPROVAL		//	Fixture wall		
GE	ENERAL CONTRACTOR APPROVAL	//	☐ Stainless steel (1 ½" dia.) ☐ Powder-coated white (1 ¼" dia.) Vertical 18" grab bar ☐ Stripless steel (1 ½" dia.) ☐ Powder-coated white (1 ½" dia.)		
	ENGINEER APPROVAL	//	☐ Stainless steel (1 ½" dia.) ☐ Powder-coated white (1 ¼" dia.) ☐ L-shaped fold-up seat ☐ LH ☐ RH ☐ Hand-held shower assembly with 30" slide bar and 60" hose		
	ARCHITECT APPROVAL	/	Pressure balancing mixing valve Soap dish Curtain rod Shower curtain Colors:		
			Standard		



Int. Dim. 48 W x 36 D x 77 H Ext. Dim. 50 5/8 W x 38 1/2 D x 79 H

Skirt Ht. 4" skirt Packaged Wt. 120 lbs. gross Material AcrylX™ aplied acrylic

Warranty AcrylX™ Finished Products — Lifetime Limited

(30 year commercial)

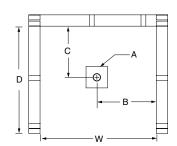
inches

To complete your order, this document must be signed and faxed to the Aquatic Centralized Customer Service Center.

Additional accessories

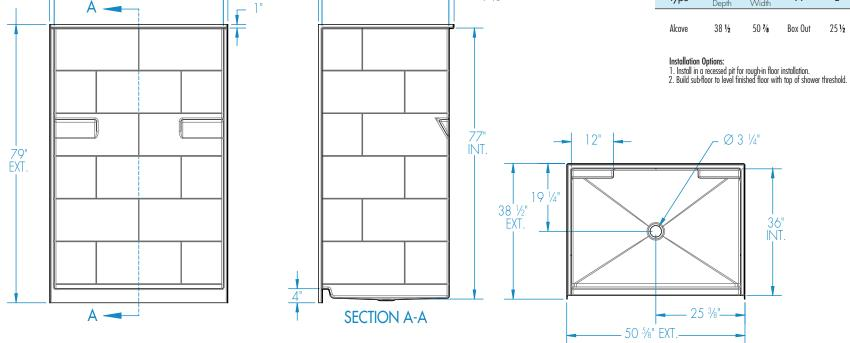
For pricing of units and additional options, reference the Aquatic Price Book.

Please indicate changes needed.



FRAMING DIMENSIONS inches

Туре	D Depth	W Width	Α	В	С
Alcove	38 1/2	50 7/8	Box Out	25 1/2	19 1/4



Shell tolerance: ± 0 , -3/8" All other tolerances: ± 1 "

Please indicate changes needed.

Reinforcement Locations (Standard)

