



Aquatic products may be specified as Lasco Bathware.

1603CFS ADA Compliant without Seat

| CUSTOMER: | | |
|-----------|------------------------------|-----------|
| JOB NAME: | | |
| PO #: | | |
| QUOTE #: | | QUANTITY: |
| SHIP TO: | | |
| | | |
| | | |
| | PLUMBING CONTRACTOR APPROVAL | /// |
| I | | / / |
| | GENERAL CONTRACTOR APPROVAL | // |
| | ENGINEER APPROVAL | /// |
| | | // |
| | ARCHITECT APPROVAL | DATE |

IMPORTANT: ADA compliant showers with NO interior threshold will have water escape onto the bathroom floor. Aquatic highly recommends you take the following precautions:

- Install only the minimum number of ADA units without an interior threshold required for each job. If possible install Aquatic's accessible models that have a 1/2" interior threshold to reduce the amount of water that escapes from the shower.
- When installing units with NO interior threshold, install a <u>FLOOR DRAIN</u> to control the water that escapes onto the bathroom floor.
- Depending on your application, you may choose to install Aquatic's vinyl flexible dam or removable threshold, which helps better retain water within the shower. However, these items may not necessarily meet ADA or other code requirements. Always confirm code compliance with your local building authority.

STANDARD FEATURES

- Code compliant when fully equipped and installed according to guidelines
- Barrier-free design

_

- Center drain location
- Slip resistant, textured bottom [ASTM F-462]

CONFIGURATION

☐ Fully equipped without seat — ADA/ANSI Fixture Wall ☐ LH ☐ RH ☐ Back Wall Includes two 24" x 1½" diameter grab bars located on the side walls; one 48" x 1½" diameter grab bar located on the back wall; pressure balancing mixing valve; and hand-held shower assembly per ADA guidelines.

CUSTOM OPTIONS (not avail. if ADA config. is selected)

| Fixture Wall | 🗆 LH | 🗆 RH | 🗆 Back Wall | |
|--|------|------|-------------|--|
| Grab bars: | | | | |
| Two 24" (cide walle) and one 48" (back wall) | | | | |

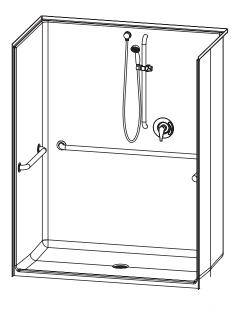
- Iwo 24" (side walls) and one 48" (back wall)
 Stainless steel (11/2" dia.)
- Powder-coated white (11/4" dia.) LH RH
- □ Powder-coared white (1% ald.) □ LH □ KH □ Hand-held shower assembly with 30" slide bar and 60" hose
- Pressure balancing mixing valve

OPTIONAL ACCESSORIES (available for all models)

- 🗌 Soap dish
- Curtain rod (Not ADA compliant)
- □ Shower curtain
- □ Vinyl flexible dam
- Removable threshold
- 🔲 Brass drain
- Colors:
 - Standard 🗌 White

- Other (contact customer service for custom color options)
- Additional accessories:

For pricing of units and additional options, reference the Aquatic Price Book.





| Int. Dim. | 60 W x 34 D x 75 % H |
|--------------|--|
| Ext. Dim. | 62 W x 36 ¼ D x 77 ¾ H |
| Skirt Ht. | 1¾ dam, ½ interior threshold |
| Packaged Wt. | 175 lbs. gross |
| Material | AcrylX™ applied acrylic |
| Warranty | AcrylX™ Finished Products — Lifetime Limited (30 year commercial) |

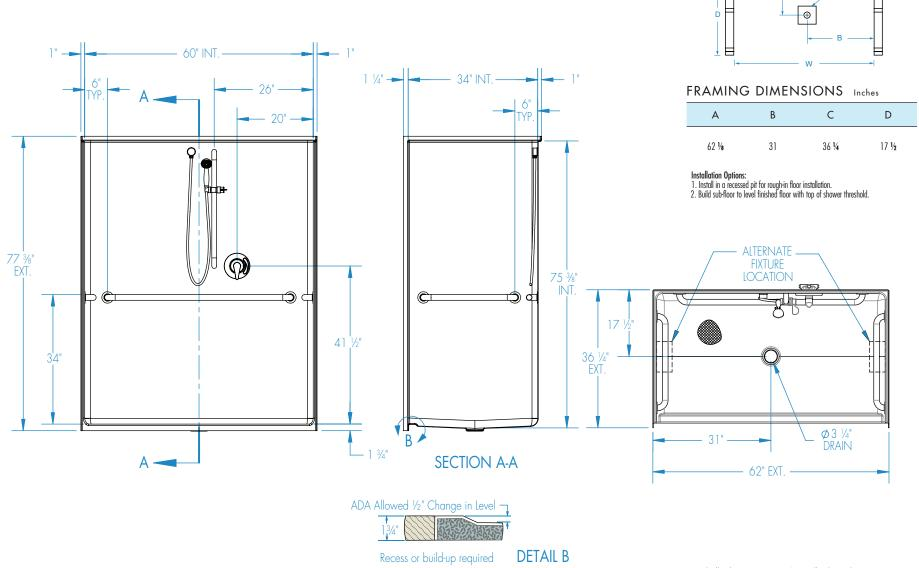
inches

To complete your order, this document must be signed and faxed to the Aquatic Centralized Customer Service Center. **Fax (866) 544-5353 • Phone (800) 945-2726**



1603CFS ADA Compliant without Seat

Please indicate changes needed.



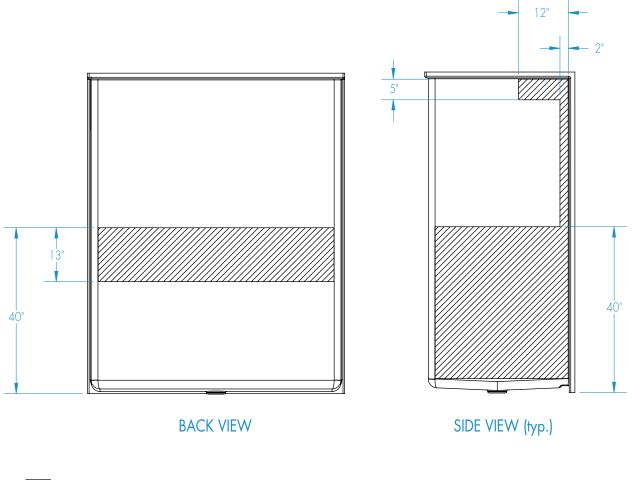
Shell tolerance: +0, – $3\!\!\!/ 8''$ All other tolerances: $\pm 1\,''$

THE AQUATIC CENTRALIZED CUSTOMER SERVICE CENTER (866) 544-5353



1603CFS ADA Compliant without Seat Please indicate changes needed.

Reinforcement Locations (Standard)



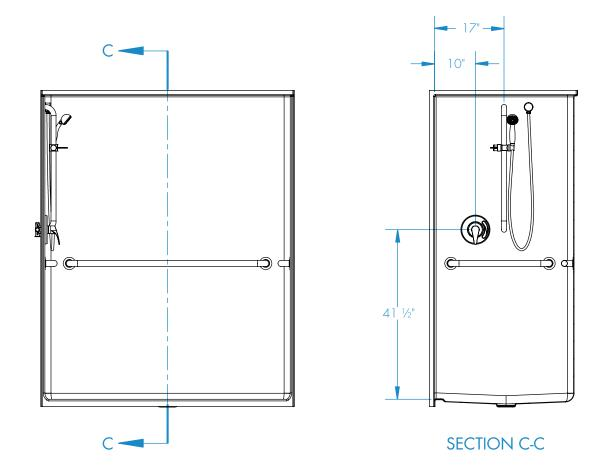
= GRAB BAR REINFORCEMENT

Shell tolerance: +0, - $\frac{3}{8}$ " All other tolerances: ±1"



1603CFS ADA Compliant without Seat Please indicate changes needed.

Optional Side Wall Fixture Placement



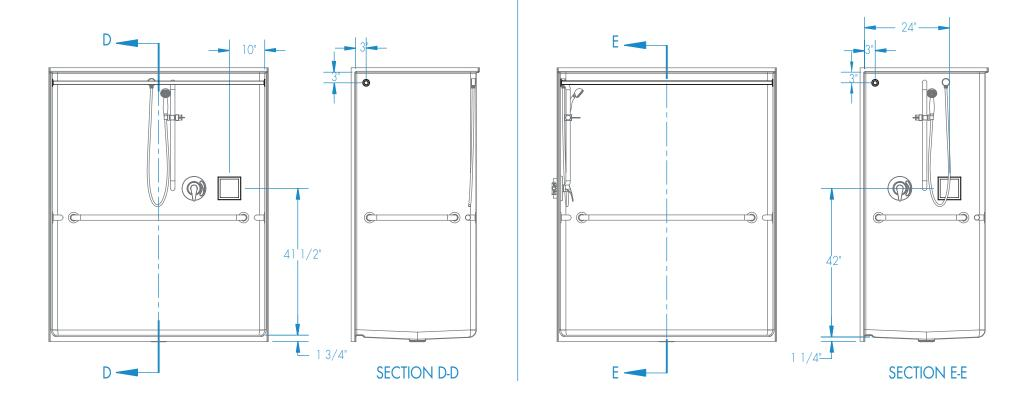
Shell tolerance: +0, - $\frac{3}{8}$ " All other tolerances: ±1"



1603CFS ADA Compliant without Seat Please indicate changes needed.

Curtain Rod and Soap Dish Locations (Standard Valve Configuration)

Curtain Rod and Soap Dish Locations (Left Wall Valve Configuration)



Shell tolerance: +0, - $\frac{3}{8}$ " All other tolerances: ±1"