60 x 42 x 80 inches



## **FEATURES**

- Tub-shower
- Subway tile finish
- Ergonomic backrest
- Slip-resistant textured bottom
- Left or right hand drain
- AcrylX<sup>™</sup> applied acrylic surface
- Lifetime limited warranty

## **OPTIONS**

- Grab bar reinforcement
- Factory installed assisted care grab bars
- Designer drain, waste& overflow

## AQUATIC ADVANTAGE

- National distribution
- 7 manufacturing facilities
- Private fleet
- Centralized customer service
- Field support

### **COLOR OPTIONS**

Stock	Upgraded	Premium
White	Almond Biscuit/Linen Bone	Black Mexican Sand Sand Bar Sterling Silver

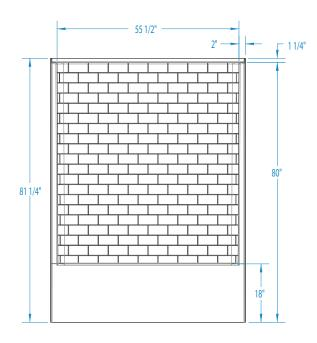


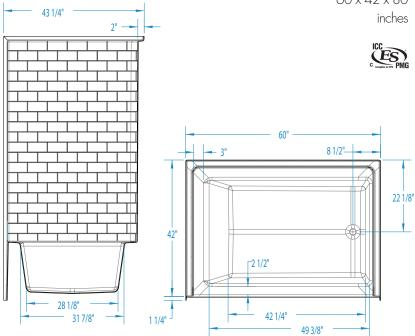




# 6042STT







FEATURES Ibs Dimensional Tolerance ± %". Dimensions needed for site preparation should be measured from the unit. Aquatic assumes no responsibility for preparatory work.

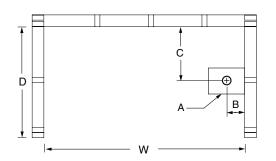
Model #	Material	Wall Finish	Jets	Motor	Controls	Drain	Net Wt.	Pkg. Wt.
Tub-Shower #6042STT	AcrylX™	Subway Tile	_	-	_	LH or RH	167	172

### **DIMENSIONS**

Specifications	inches		
Width: Overall / Net	60		
Depth: Overall / Net	42 / 43 1/4		
Height: Overall / Net	81 1/4 / 80		
Enclosure Opening	55 <b>½</b>		
Skirt Height	18		
Drain Rough-In (from Back Wall)	22 1/8		
Drain Rough-In (from Side Wall)	2 1/8		
Drain: Diameter / Clearance	2 / 3/4		

### FRAMING DIMENSIONS inches

Туре	<b>D</b> Depth	<b>W</b> Width	<b>H</b> Height	Α	В	С
Alcove	43 ½	60 1/8	_	Box Out	2 1/8	22 1/8



### SUMP DATA

Top of Drain to Bottom of Overflow	Capacity to Overflow	Min. Operating Capacity gal	WIDTH @	centerline	DEPTH @ centerline	
	gal		Тор	Bottom	Тор	Bottom
12 %	67	-	49 <b>3/8</b>	42 1/4	31 <b>%</b>	28 1/8