

Submittal Sheet

F1424PCA

CA Title 24 Compliant*

Aquatic products may be specified as Lasco Bathware.

CUSTOMER:	STANDARD FEATURES		
JOB NAME:PO #:	Clin registant toutured bottom [ACTM E 1/2]		
QUOTE #: QUANTITY:	CONIEICI IDATIONI		
SHIP TO:	CONFIGURATION □ Fully equipped — CA TITLE 24* Seat location □ LH □ RH Includes 1 ¼" L-shaped grab bar, white-cushioned L-shaped fold-up seat, white-cushioned single fold-up seat, pressure balancing mixing and hand-held shower assembly per CA Title 24 guidelines		
PLUMBING CONTRACTOR APPROVAL DATE	ADDITIONAL OPTIONS		
GENERAL CONTRACTOR APPROVAL ENGINEER APPROVAL ARCHITECT APPROVAL JATE DATE DATE	Fixture Wall LH RH Back Wall Horizontal L-shaped grab bar Stainless steel (1 ¼" dia.) Powder-coated white (1 ¼" dia.) L-shaped fold-up white-cushioned seat LH RH Hand-held shower assembly with 30 slide bar and 60 hose Pressure balancing mixing valve Soap dish Curtain rod		
ADA compliant showers with NO interior threshold will have we scape onto the bathroom floor. Aquatic highly recommends you take following precautions: 1. Install only the minimum number of ADA units without an interior threshold required for a job. If possible install Aquatic's accessible models that have a ½ (15) interior threshold reduce the amount of water that escapes from the shower.	Standard White Upgraded Almond Biscuit Bone Other (content automorphism)		

2. When installing units with NO interior threshold, install a FLOOR DRAIN to control the water

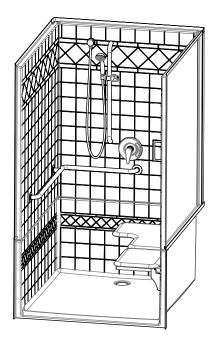
Depending on your application, you may choose to install Aquatic's vinyl flexible dam or removable

threshold, which helps better retain water within the shower. However, these items may not nec-

essarily meet ADA or other code requirements. Always confirm code compliance with your local

that escapes onto the bathroom floor.

building authority.





Int. Dim. 42 W x 48 D x 75 1/8 H Ext. Dim. 45 3/4 W x 51 1/8 D x 77 5/8 H Skirt Ht. 3/4 skirt, No interior threshold

Packaged Wt. 256 lbs. gross AcrylX™ aplied acrylic

> AcrylX[™] Finished Products — Lifetime Limited Warranty

(30 year commercial)

inches

To complete your order, this document must be signed and faxed to the Aquatic Centralized Customer Service Center.

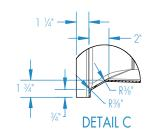
*This configuration may not be compliant in all applications.

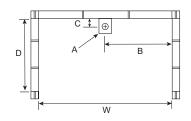
Call customer service to confirm CA code compliance.

Additional accessories

For pricing of units and additional options, reference the Aquatic Price Book.

Please indicate changes needed.

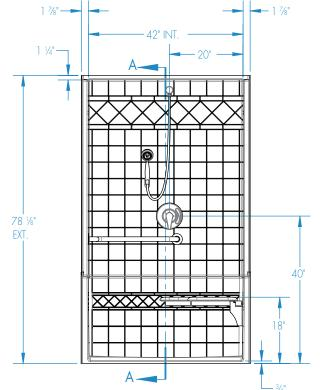


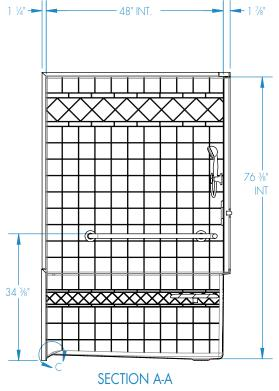


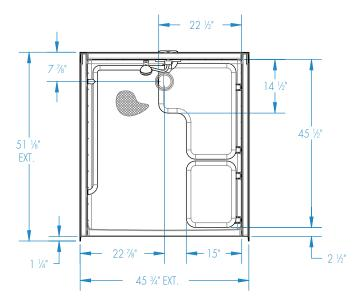
FRAMING DIMENSIONS inches

Туре	D Depth	W Width	Α	В	С
Alcove	51 1/8	45 %	Box Out	22 1/8	7 %

Installation Options:
1. Install in a recessed pit for rough-in floor installation.
2. Build sub-floor to level finished floor with top of shower threshold.







Shell tolerance: ± 0 , -3/8" All other tolerances: ± 1 "