

with your local building authority.

6030BFSC

ADA Compliant without Seat

| CUSTOMER: | STANDARD FEATURES | |
|---|---|--|
| JOB NAME: | Code compliant when fully equipped and installed according to guidelines Lustrous, durable, easy-to-clean Lucite® cast acrylic | |
| PO #: | Losirous, autuale, eusynordeun Loche - cust ad ync Integral dome Back fixture wall | |
| QUOTE #: QUANTITY: | Center drain location Slip resistant, textured bottom [ASTM F-462] | |
| SHIP TO: PLUMBING CONTRACTOR APPROVAL GENERAL CONTRACTOR APPROVAL HOGINEER APPROVAL DATE ATELOR DATE | CONFIGURATION Fully equipped without seat — ADA Fixture Wall | |
| ARCHITECT APPROVAL// | Grab bars: Two 18" x 11/4" diameter (side walls) One 48" x 11/4" diameter (back wall) Stainless steel (11/4" dia.) LH RH Powder-coated white (11/4" dia.) LH RH Hand-held shower assembly with 30" slide bar and 60" hose Pressure balancing mixing valve | |
| ADA compliant showers with NO interior threshold will have water escape onto the bathroom floor. Aquatic highly recommends you take the following precautions: | OPTIONAL ACCESSORIES (available for all models) Soap dish | C SHANKE PMG |
| Install only the minimum number of ADA units without an interior threshold required for each job. If possible install Aquatic's accessible models that have a ½" interior threshold to reduce the amount of water that escapes from the shower. | | Int. Dim. 60 W x 30 D x 78 % H Ext. Dim. 65 W x 31 D x 83 ½ H |
| When installing units with NO interior threshold, install a <u>FLOOR DRAIN</u> to control the water that escapes onto the bathroom floor. | Removable threshold Brass drain | Skirt Ht. 1 skirt, NO interior threshold Packaged Wt. 216 lbs. gross |
| Depending on your application, you may choose to install Aquatic's vinyl flexible dam or removable threshold, which helps better retain water within the shower. However, these items may not necessarily meet ADA or other code requirements. Always confirm code compliance | Standard | Material Premium cast acrylic Warranty Acrylic Finished Products — Five Years |

To complete your order, this document must be signed and faxed to the Aquatic Centralized Customer Service Center.

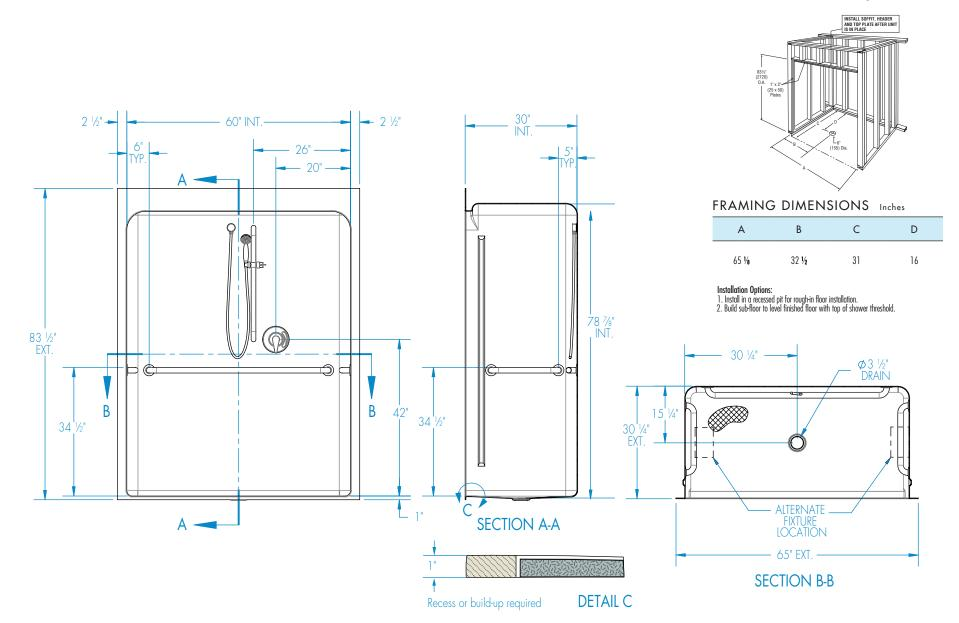
☐ Other (contact customer service for custom color options)

For pricing of units and additional options, reference the Aquatic Price Book.

Fax (866) 544-5353 • Phone (800) 945-2726

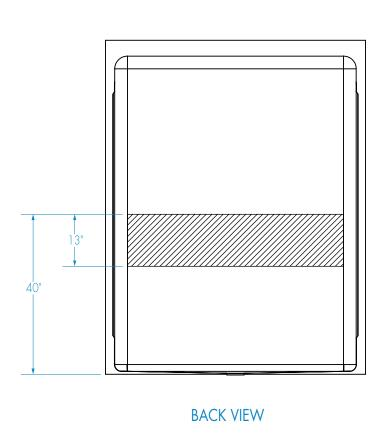
Additional accessories:

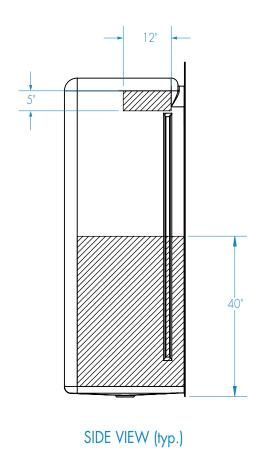
inches



Shell tolerance: ± 0 , -3/8" All other tolerances: ± 1 "

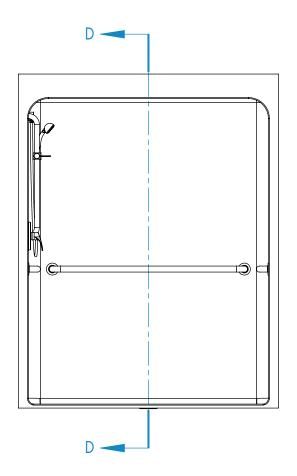
Reinforcement Locations (Standard)

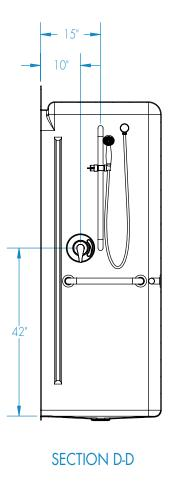




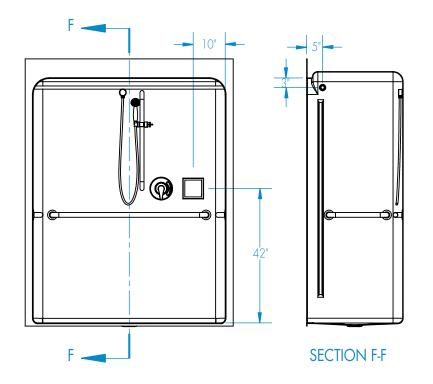


Optional Side Wall Fixture Placement





Curtain Rod and Soap Dish Locations (Standard Valve Configuration)



Curtain Rod and Soap Dish Locations (Left Wall Valve Configuration)

