

# Submittal Sheet Aquatic products may be specified as Lasco Bathware.

# 16034TRCOL

#### ADA compliant with Seat

CUSTOMER:		CONFIGURATION (handed by seat location) Fully configured — ADA Seat Location I LH I RH
PO #: Q	QUOTE #: QUANTITY:	Includes one 24" x 1¼" diameter stainless grab bar located on the side wall; — One 30" x 1¼" diameter stainless grab bar located on the back wall; white cushioned, Lebrand fold-up scatt prossure halonging mixing value; bandled shower accombly:
PLUMBING CONTRACTOR APPROVAL GENERAL CONTRACTOR APPROVAL ENGINEER APPROVAL	// //	
	DATE	OPTIONAL ACCESSORIES (available for all models) Large soap dish (12½ W x 3½ D x 11½ H), shipped loose Small soap dish (7 W x 3½ D x 11½ H), shipped loose
STANDARD FEATURES <ul> <li>Pre-leveled base</li> <li>AcrylX<sup>TM</sup> applied acrylic surface</li> </ul>		Curtain rod (Not ADA compliant) Shower curtain Brass drain Colors: Standard White

- 1" COL skirt
- Compliant when properly installed
- Center drain outlet
- Integral front trench drain
- Lifetime limited warranty Residential Use/ 30-year Commercial Use
- 12" x 24" subway tile
- Slip resistant, textured bottom [ASTM F-462]
- Code compliant when fully equipped and installed according to guidelines

Standard 🗌 White Upgraded 🗌 Biscuit 🗌 Bone

- Other (contact customer service for custom color options)
- Additional accessories:

ESPMC Int. Dim. 60 W x 34 D x 76 3/4 H Ext. Dim. 62 ¼ W x 36 ½ D x 78 ¾ H Skirt Ht. 1 COL skirt Packaged Wt. 210 lbs. AcrylX™ applied acrylic Material

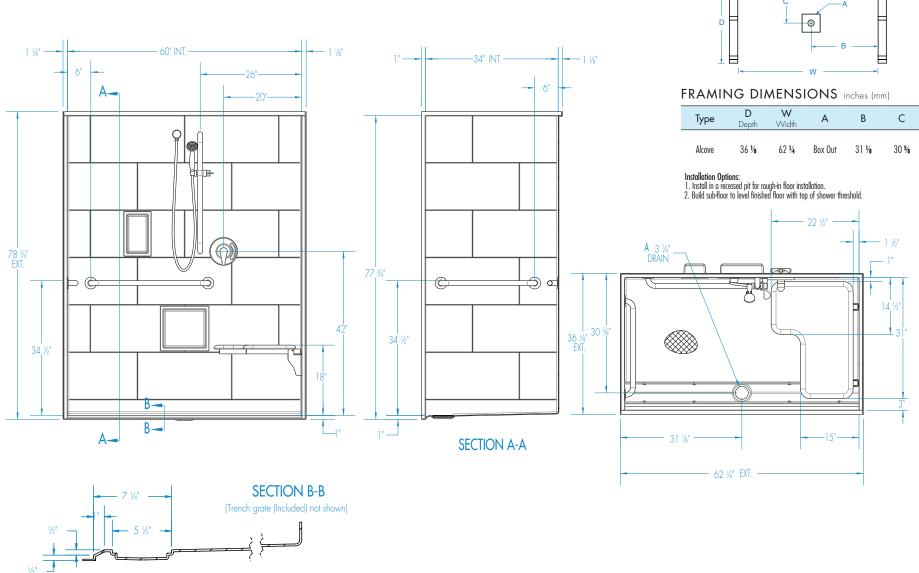
Warranty AcrylX<sup>™</sup> Finished Products — Lifetime Limited

inches

To complete your order, this document must be signed and faxed to the Aquatic Centralized Customer Service Center. Fax (866) 544-5353 • Phone (800) 945-2726



Please indicate changes needed.



Shell tolerance: +0, -3%" All other tolerances:  $\pm 1$ "

FAX TO THE AQUATIC CENTRALIZED CUSTOMER SERVICE CENTER (866) 544-5353

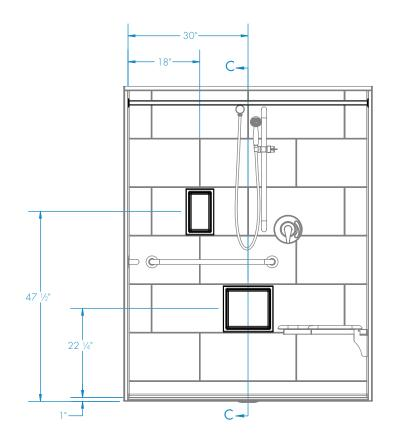
<sup>16034</sup>TRCOL ADA compliant with Seat

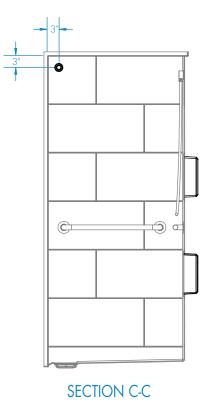


16034TRCOL ADA compliant with Seat

Please indicate changes needed.

## Curtain Rod and Soap Dish Locations (Standard Valve Configuration)





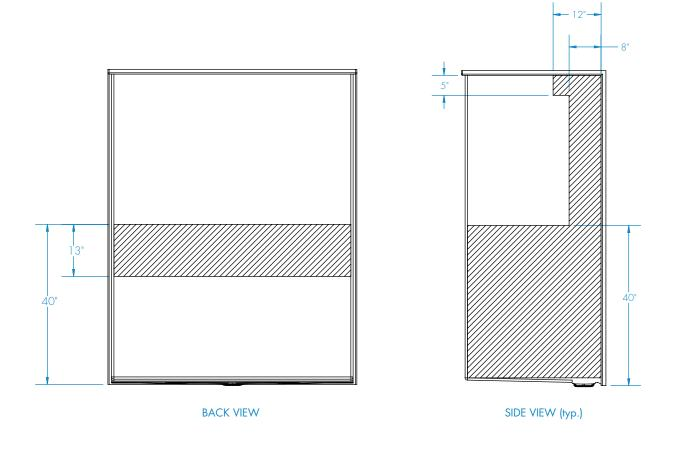
Shell tolerance: +0, -  $\frac{3}{8}$ " All other tolerances: ±1"



16034TRCOL ADA compliant with Seat

Please indicate changes needed.

### Reinforcement Locations (Standard)





Shell tolerance: +0,  $-\frac{3}{8}$ " All other tolerances:  $\pm 1$  "