

Rough Valve

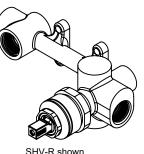
Features

- Forged brass construction
- Ceramic mixing cartridge
- 1/2" FIP 2 inlet
- 1/2" FIP outlet

Codes/Standards Applicable

Product meets or exceeds the following:

- ASME A112.18.1/CSA B125.1
- NSF 61, NSF 372
- Commonwealth of MA

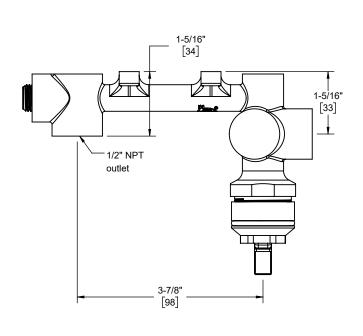


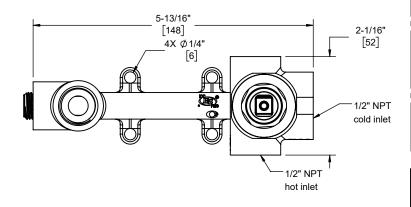
Single Handle Lavatory Wall Faucet Rough Valve

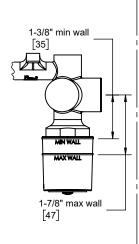
SHV-R shown with mudguard removed

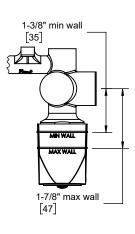


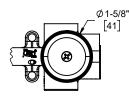
SHV-R











Round Handle Mudguard

1-9/16" square [39]

Square Handle Mudguard

IMPORTANT:

MUDGUARD MUST BE INSTALLED ACCORDING TO TRIM STYLE. FOR ROUND TRIM USE ROUND MUDGUARD. FOR SQUARE TRIM USE SQUARE MUDGUARD. CUT TABS AS CLOSE TO EACH MUDGUARD SIDE AS POSSIBLE

Dimensions are inches, rounded to 1/16" [Dimensions in brackets are mm, rounded to 1mm]