



# WICKER PARK™ ErgoHeight™ 17" High Elongated Toilet

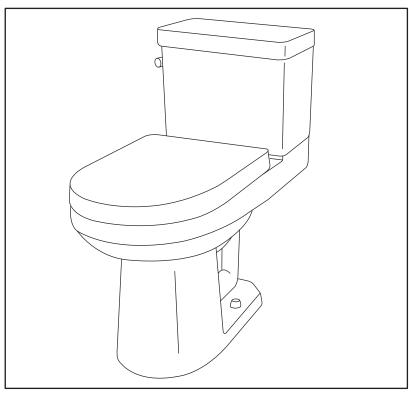
12" Rough-in

# **Features:**

- 1.28 gpf (4.8 Lpf) High Efficiency Toilet
- ADA Elongated Bowl
- XP-3 Technology
- 3" Flush Valve
- Fluidmaster® Fill Valve
- Glazed Trapway
- Reverse Trap
- Dual Feed Jet
- Soft Close Toilet Seat Included
- Side Tank Lever
- · Available in White
- 2 Bolt Caps
- ADA Compliant

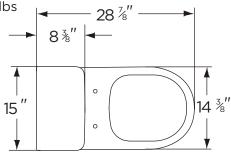
# **Dimensions:**

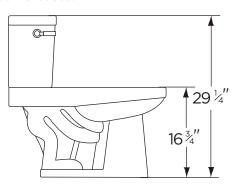
Height
Depth28 7/8"
Rough-in12"
Water Surface from Rim $5 \frac{5}{8}$ "
Trapway2"
Water Surface10 $\frac{3}{8}$ " x 7 $\frac{1}{8}$ "
Water Seal2 3/8"
Shipping Weight92 1/2 lbs



**Specifications:** Bowl—#21-186 Elongated Bowl Includes a Closed Front Top Cover Toilet Seat

Tank-#28-186





THIS FIXTURE QUALIFIES
ACCORDING TO ASME TEST
PROCEDURES AS A WATER CLOSET
WITH AN AVERAGE CONSUMPTION
OF 1.28 gpf (4.8 Lpf) OR LESS.





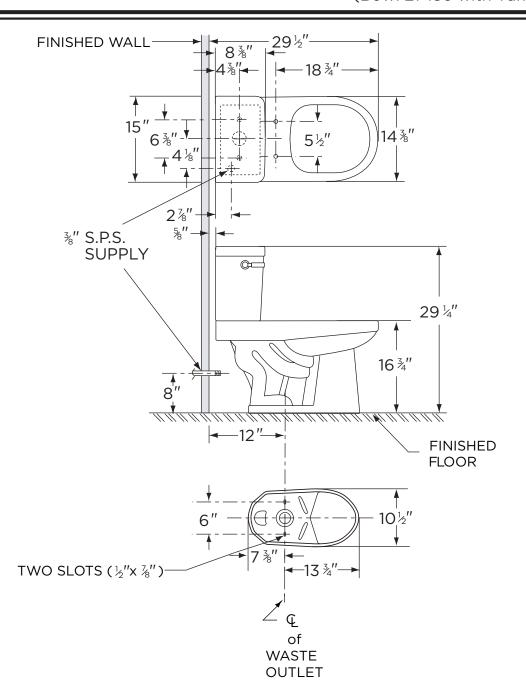


www.gerberonline.com

Job Name	
Date	
Model Specified	
Quantity	
Customer	
Contractor	
Architect/engineer	



20-020 17" High Elongated, 12" Rough-in (Bowl 21-186 with Tank 28-186)



## NOTES:

All dimensions are in inches.

Illustrations may not be drawn to scale.

## IMPORTANT:

Dimensions of fixtures are nominal and may vary within the range of tolerances established by ASME Standard A 112.19.2.

THIS FIXTURE QUALIFIES ACCORDING TO ASME TEST PROCEDURES AS A HIGH-EFFICIENCY WATER CLOSET WITH AN AVERAGE CONSUMPTION OF 1.28 GPF (4.8 LPF) OR LESS.

VITREOUS CHINA TOILET