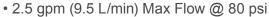


D492110 Contemporary Roman Tub Personal Spray

SPECIFICATIONS







- Personal Spray with Soft Touch Control
- Use with D491100 Rough-In, Sold Separately
- Coordinates with Amalfi™, Parma® and South Shore™ Collections



Available Color/Finishes

Standards & Certifications

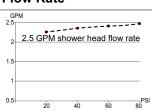
Flow Rate

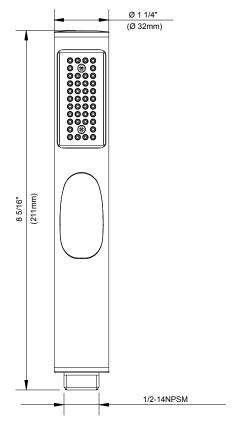
Color Description

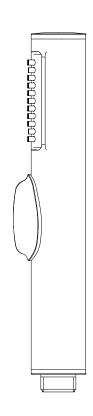
Chrome

Please see danze.com or current price list for available finishes. Finish is defined by additional suffix.









Submittal Information:	
Name:	Contractor:
Location:	Contact #: