Gravity Toilet 16 1/2" Elongated ErgoHeight™

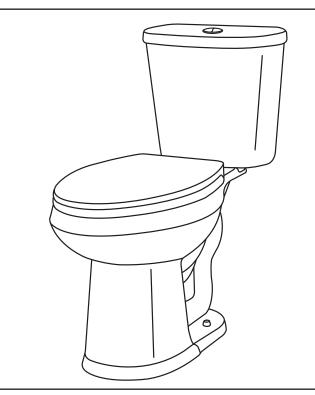
MAXWELL® DUAL FLUSH

Features:

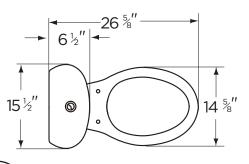
- Dual Flush 1.1/1.6 gpf (4.0/6.0 Lpf)
- High Efficiency Toilet (HET)
- Elongated ErgoHeight[™] Bowl
- Glazed Trapway
- Reverse Trap
- Front Jet Flushing Action
- Top Mounted, Two-button Actuator
- Siphonic Flush Action Keeps Bowl Clean
- Available in White
- 2 Bolt Caps
- Seat not included

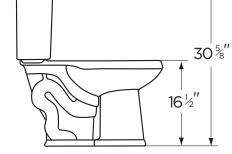
Dimensions:

Height
Width 15 1/2"
Depth
Rough-in10"
Water Surface from Rim 6"
Trapway1 3/4"
Water Surface 10 $^{3}\!/_{8}''$ x 7 $^{3}\!/_{4}''$
Water Seal 2 1/4"
Shipping Weight67.5 lbs



Specifications: Bowl-#SE- 21-128 Elongated ErgoHeight™ Tank-#DF-28-195





Job Name Date

Model Specified Quantity Customer Contractor Architect/engineer

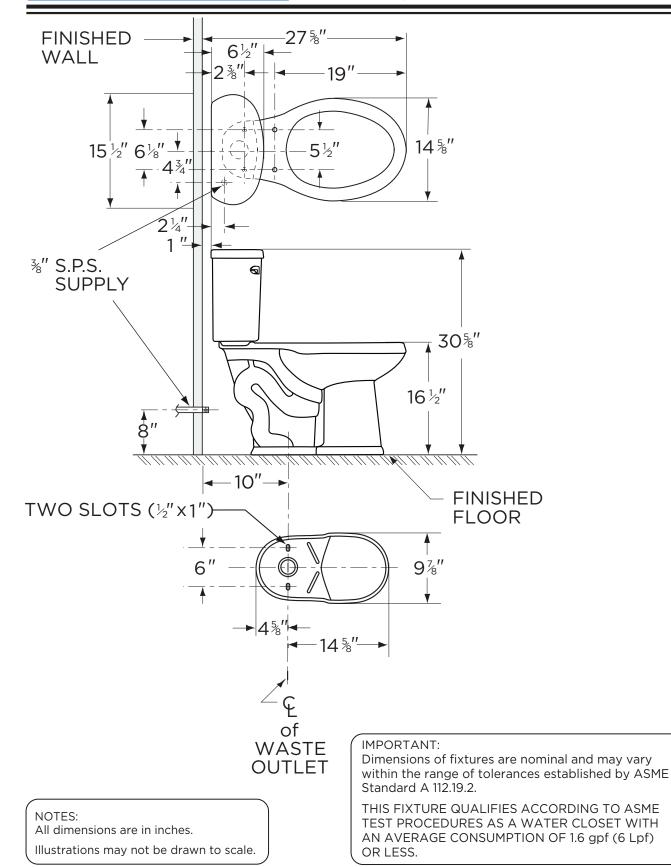
THIS FIXTURE QUALIFIES ACCORDING TO ASME TEST PROCEDURES AS A WATER CLOSET WITH AN AVERAGE CONSUMPTION OF 1.6 gpf (6 Lpf) OR LESS.



www.gerberonline.com

GERBER

1.1/1.6 gpf (4.0/6.0 Lpf) Mawell® Dual Flush Toilet DF-20-117 16 1/2" Elongated ErgoHeight™, 10" Rough-in (Bowl SE-21-128 with Tank DF-28-195)



VITREOUS CHINA