

VITREOUS CHINA TOILET

HE-20-004

ALLERTON™ 1.28 Elongated Toilet

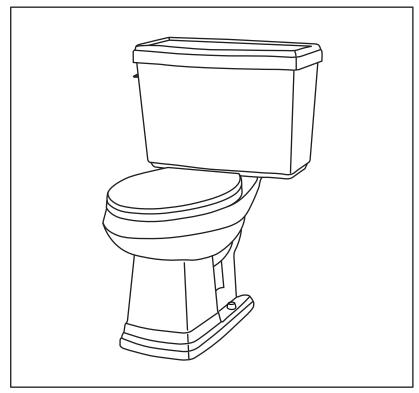
12" Rough-in

Features:

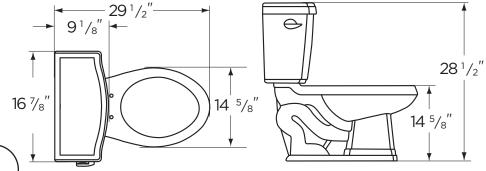
- 1.28 gpf/4.8 Lpf high efficiency toilet
- Elongated bowl
- 3" flush valve
- Dual-fed siphon jet
- Fluidmaster® fill valve
- 2" fully glazed trapway
- 12" rough-in tank
- · White, biscuit and bone
- Toilet seat not included

Dimensions:

Height281/2"
Width16 7/8"
Depth291/2"
Rough-in12"
Water Surface from Rim6"
Trapway2"
Water Surface101/2" x 71/4"
Water Seal2 1/8"
Shipping Weight83 lbs



Specifications: Bowl-#HE-21-572 Elongated Tank-#HE-28-580 Seat not included



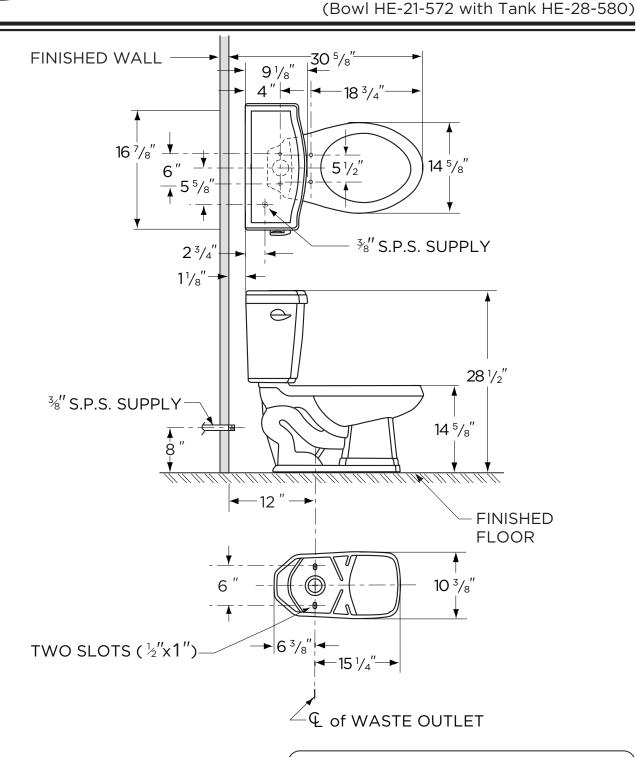
THIS FIXTURE QUALIFIES
ACCORDING TO ASME TEST
PROCEDURES AS A HIGH
EFFICIENCY WATER CLOSET
WITH AN AVERAGE CONSUMPTION
OF 1.28 gpf (4.8 Lpf) OR LESS.

HIGH EFFICIENCY TO	ILET
	_
nr I	

www.gerberonline.com

Job Name	
Date	
Model Specified	
Quantity	
Customer	
Contractor	
Architect/engineer	

1.28 gpf (4.8 Lpf) Allerton™ 1.28 Toilet HE-20-004 Elongated, 12" Rough-in



All dimensions are in inches.

Illustrations may not be drawn to scale.

IMPORTANT:

Dimensions of fixtures are nominal and may vary within the range of tolerances established by ASME Standard A 112.19.2.

THIS FIXTURE QUALIFIES ACCORDING TO ASME TEST PROCEDURES AS A HIGH EFFICIENCY WATER CLOSET WITH AN AVERAGE CONSUMPTION OF 1.28 gpf (4.8 Lpf) OR LESS.

VITREOUS CHINA TOILET