

TOILET **WS-20-924**

MAXWELL® 1.28 ErgoHeight™ 17" High Elongated Toilet

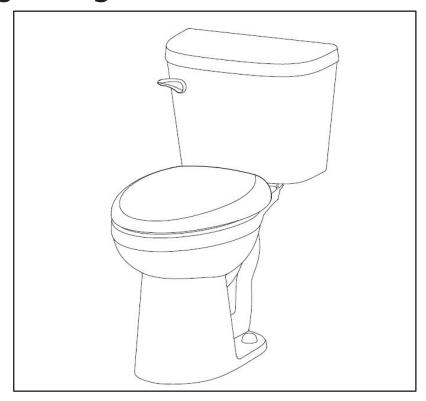
14" Rough-in

Features:

- 1.28 gpf/4.8 Lpf high efficiency two-piece toilet
- Elongated ErgoHeight[™] bowl
- Dual-fed siphon jet
- Pilot fill valve
- 3" flush valve
- 2" glazed trapway
- Color matched front tank lever
- · Available in White
- 2 bolt caps
- ADA Compliant
- · Seat not included

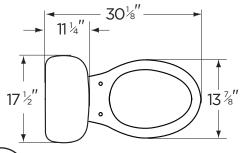
Dimensions:

Height
Depth301/8"
Rough-in14"
Water Surface from Rim5\%"
Trapway2"
Water Surface 10" x $7\frac{1}{4}$ "
Water Seal2 1/4"
Shipping Weight76 lbs



Specifications: Bowl—#MX-21-928 Elongated Bowl

Tank-#28-994



29⁷/₈"

THIS FIXTURE QUALIFIES
ACCORDING TO ASME TEST
PROCEDURES AS A HIGHEFFICIENCY WATER CLOSET
WITH AN AVERAGE CONSUMPTION
OF 1.28 gpf (4.8 Lpf) OR LESS.



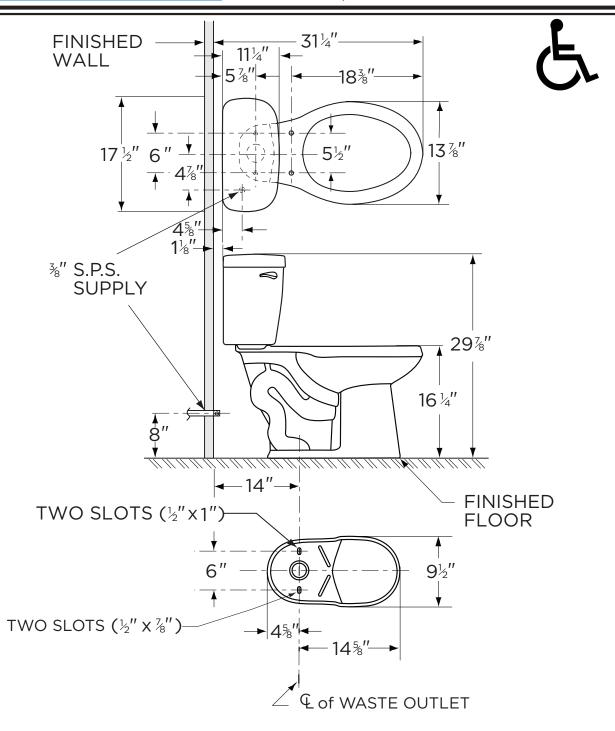
www.gerberonline.com	

Job Name	
Date	
Model Specified	
Quantity	
Customer	
Contractor	
Architect/engineer	



1.28 gpf (4.8 Lpf) MAXWELL® 1.28 TOILET WS-20-924

> 17" High Elongated, 14" Rough-in (Bowl MX-21-928 with Tank 28-994)



All dimensions are in inches.

Illustrations may not be drawn to scale.

IMPORTANT:

Dimensions of fixtures are nominal and may vary within the range of tolerances established by ASME Standard A 112.19.2.

THIS FIXTURE QUALIFIES ACCORDING TO ASME TEST PROCEDURES AS A HIGH-EFFICIENCY WATER CLOSET WITH AN AVERAGE CONSUMPTION OF 1.28 gpf (4.8 Lpf) OR LESS.

VITREOUS CHINA TOILET