Iso™ Technical Specification

Round Mirror

DN0792

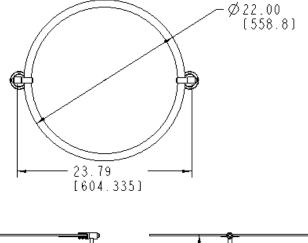
Stock Numbers:

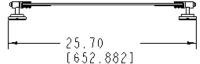
- DN0792CH –Round Mirror Chrome Finish
- DN0792BN –Round Mirror
 Brushed Nickel Finish

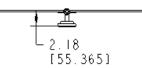
Materials:

Round Mirror brackets are constructed of zinc and mirror is constructed of glass.

Dimensions:







Installation Instructions:

Directions below are for installation into drywall. If installing product into a stud, use the wood screws and washers provided only.

- 1. Position the mounting template on the wall in the desired location.
- 2. Using a level, align the template and tape it to the wall.
- 3. Drill two 5/16" holes as indicated on template
- Remove the template from the wall.
- 5. Fold ends of the plastic toggle together and insert into each hole in the wall.
- Lightly tap anchors until flush with the wall.
- One at a time, insert plastic pin into each of the anchors and lightly tap to activate anchor. Remove pin and repeat on all anchors.
- 8. Mount mirror brackets to wall by inserting screws through the holes in the brackets into the anchors.
- Place mirror into the bottom bracket and rotate into place behind the top bracket.

Cleaning Instructions:

To preserve the fine finish of this product, clean only with a soft damp cloth. Dry well. Do not use commercial or abrasive cleaners.

Stock Number:	Oval	Mirror
By Creative Specialties		



25300 AL MOEN DRIVE • NORTH OLMSTED, OH 44070 CORPORATE HEADQUARTERS: (800) 321-8809 • FAX: (800) 848-6636 INTERNATIONAL: (440) 962-2000 • FAX: (440) 962-2726 CUSTOMER SERVICE (USA): 800-882-0116 • FAX: (888) 379-2720 WWW.MOEN.COM