MODEL: 213325-1-WH SPECIFICATION SHEET Ceramic Utility Sink

Ceramic utility sink top without overflow (standard) Ceramic utility sink top without overflow (standard) Uses cUPC approved 3-1/2" kitchen sink drain (not included)

Codes/Standards Applicable

213337-1-WH

Specified model meets or exceeds the following:

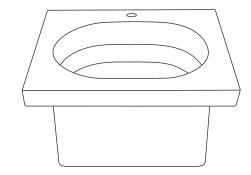
- ASME A112.19.2
- IAPMO/cUPC®
- CSA B45
- CMR 248

Available Colors: Faucet:

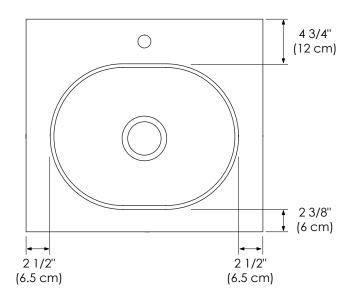
WHITE WH SINGLE FAUCET HOLE

25" Ashland Ceramic Utility Sinktop fits the following 24" vanitites:

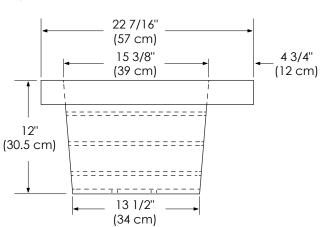
ARDEN BRIELLA HAMPTON JUNO SHAKER SOPHIE



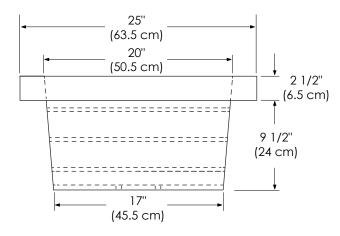
TOP VIEW







FRONT VIEW



By IAPMO, ceramic lavatory warpage is defective only if warpage of flat slab out of horizontal plane exceeds 6.3 mm/m (0.25 in/ft) on all sizes OR warpage on back of lavatories that are attached to the wall exceeds 3 mm (0.13 in).

MODEL: 213325-1-WH SPECIFICATION SHEET Ceramic Utility Sink 213331-1-WH

Ceramic utility sink top without overflow (standard) Uses cUPC approved 3-1/2" kitchen sink drain (not included)

Codes/Standards Applicable

213337-1-WH

Specified model meets or exceeds the following:

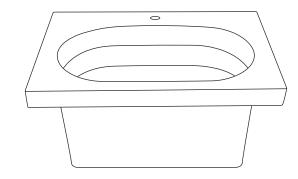
- ASME A112.19.2
- IAPMO/cUPC®
- CSA B45
- CMR 248

Available Colors: Faucet:

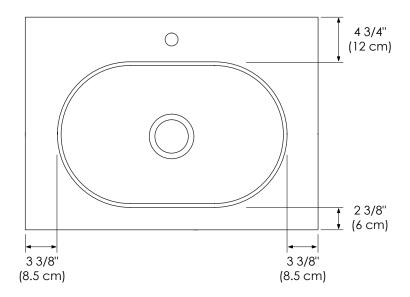
WHITE WH SINGLE FAUCET HOLE

31" Ashland Ceramic Utility Sinktop fits the following 30" vanitites:

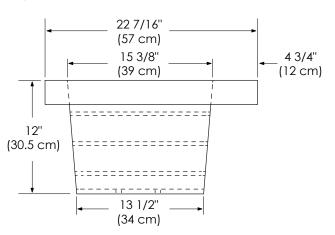
ARDEN
BRIELLA
HAMPTON
JUNO
PORTLAND
SHAKER
SHOJI
SOPHIE



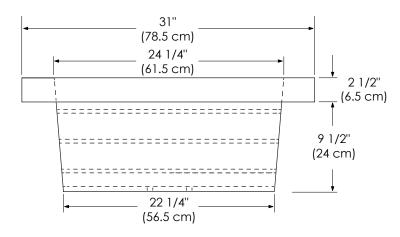
TOP VIEW







FRONT VIEW



By IAPMO, ceramic lavatory warpage is defective only if warpage of flat slab out of horizontal plane exceeds 6.3 mm/m (0.25 in/ft) on all sizes OR warpage on back of lavatories that are attached to the wall exceeds 3 mm (0.13 in).

MODEL: 213325-1-WH SPECIFICATION SHEET Ceramic Utility Sink 213331-1-WH

Ceramic utility sink top without overflow (standard) Ceramic utility sink top without overflow (standard) Uses cUPC approved 3-1/2" kitchen sink drain (not included)

Codes/Standards Applicable

213337-1-WH

Specified model meets or exceeds the following:

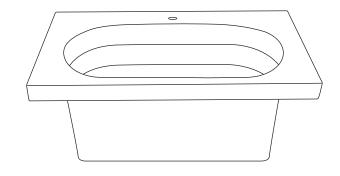
- ASME A112.19.2
- IAPMO/cUPC®
- CSA B45
- CMR 248

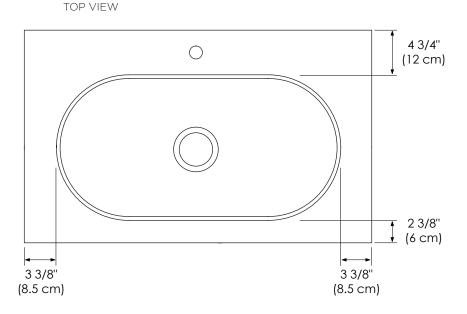
Available Colors: Faucet:

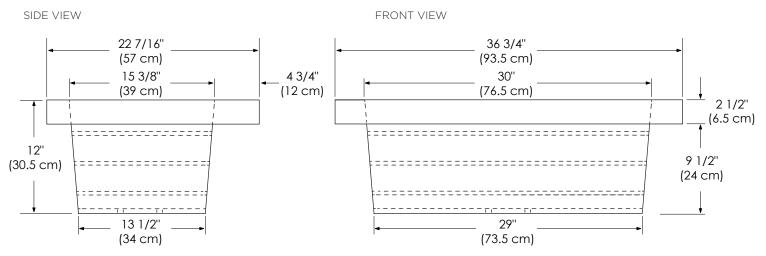
WHITE WH SINGLE FAUCET HOLE

37" Ashland Ceramic Utility Sinktop fits the following 36" vanitites:

PORTLAND SHOJI







By IAPMO, ceramic lavatory warpage is defective only if warpage of flat slab out of horizontal plane exceeds 6.3 mm/m (0.25 in/ft) on all sizes OR warpage on back of lavatories that are attached to the wall exceeds 3 mm (0.13 in).